2 COMPLIANCE 2

OCTOBERREPORT



# CODE REPORT

The monthly Code Report is an initiative of the City of Fort Worth's Code Compliance Department aimed at keeping residents of Fort Worth abreast of the department's services to the community and the results of such efforts.

The Code Compliance Department has five main public service areas:

- Animal Care & Control
- » Code Enforcement
- Consumer Health
- Environmental Quality
- Solid Waste Services

Please notice that unless noted the Code Report reports on the fiscal year instead of the calendar year. The City of Fort Worth's fiscal year runs from Oct. 1 through Sept. 30.

The full Code Compliance Department Report, with all divisions data, can be viewed online at <a href="https://www.FortWorthTexas.gov/codecompliance">www.FortWorthTexas.gov/codecompliance</a>.

#### **Animal Care & Control**

Animal Care & Control helps keep Fort Worth citizens safe by providing pet-care education and services. These programs work to reduce the number of unwanted stray animals in the city, minimize the threat of diseases such as rabies, and prevent injuries caused by animals. With the grand opening of the North Animal Campus, there are four adoption centers available.

#### SOUTH ANIMAL CAMPUS

All services available including adoptions, reclaims and rescues.

#### NORTH ANIMAL CAMPUS

All services available including adoptions, reclaims and rescues.

### HULEN PETSMART CHARITIES

ADOPTION CENTER

Adoptions only.

## ALLIANCE PETSMART CHARITIES

**ADOPTION CENTER** 

Adoptions only.

4900 Martin St.

Fort Worth, TX 76119 817-392-1234

351 Hillshire Dr.

Fort Worth, TX 76052

817-392-1234

4800 SW Loop 820

Fort Worth, TX 76109

817-731-4353 ext. 5

2901 Texas Sage Trail Fort Worth, TX 76177

817-392-7117 or

817-741-7923

#### Hours

Monday-Sunday: Noon-6 p.m.

#### **Hours**

Monday-Sunday: Noon-6 p.m.

#### **PetSmart Charities Hours**

Monday-Friday:

11 a.m.-8:30 p.m.

Saturday:


9 a.m.-8:30 p.m.

Sunday:

9 a.m.-6:30 p.m.

Animal Care & Control provides animal shelter operations, animal adoption centers, spay/neuter and low-cost vaccination clinics, animal ordinance enforcement and public education. These programs work to reduce the number of stray animals in the city, minimize the threat of diseases, such as rabies, and prevent injuries caused by animals. It is the shelter's goal to find loving homes for all the animals that end up in its care.









#### October 2022 Statistics

This chart reflects the monthly movement of animals in and out of the shelter. Most significant is the shelter's live release rate, which indicates how many pets successfully left the shelter either through adoption, rescue or return to owner. The daily challenge of managing a municipal shelter is daunting because Fort Worth Animal Care & Control is mandated to accept any animal that comes from within its city limits.

October Live Release Rate: 78.53%	Dogs	Cats	Total
BEGINNING SHELTER COUNT 10/1/2022	1,281	336	1,617
INTAKE			
From the public	1,196	324	1,520
Incoming transfers from Organizations within Community/Coalition	2	0	2
Incoming transfers from Organizations outside Community/Coalition	0	0	0
From Owners/Guardians Requesting Euthanasia	17	1	18
Total intake (B + C + D + E)	1,215	326	1,540
Owner/Guardian Requested Euthanasia (Unhealthy & Untreatable Only)	14	1	15
ADJUSTED TOTAL INTAKE (F – G)	1,201	324	1,525
ADOPTIONS	525	240	765
OUTGOING TRANSFERS to Organizations within Community/Coalition	242	31	273
OUTGOING TRANSFERS to Organizations outside Community/Coalition	17	11	28
RETURN TO OWNER/GUARDIAN	154	2	156
DOGS & CATS EUTHANIZED			
Healthy (Includes Owner/Guardian Requested Euthanasia)	0	0	0
Treatable – Rehabilitatable (Includes Owner/Guardian Requested Euthanasia)	0	0	0
Treatable – Manageable (Includes Owner/Guardian Requested Euthanasia)	0	0	0
Unhealthy & Untreatable (Includes Owner/Guardian Requested Euthanasia)	317	32	349
Total Euthanasia (M + N + O + P)	317	32	349
Owner/Guardian Requested Euthanasia (Unhealthy & Untreatable Only)	14	1	15
ADJUSTED TOTAL EUTHANASIA (Q – R)	303	31	334
SUBTOTAL OUTCOMES (I + J + K + L + S)  Excludes Owner/Guardian Requested Euthanasia (Unhealthy & Untreatable Only)	1,241	315	1,556
DIED OR LOST IN SHELTER CARE	22	16	38
TOTAL OUTCOMES (T + U)  Excludes Owner/Guardian Requested Euthanasia (Unhealthy & Untreatable Only)	1,263	331	1,594
ENDING SHELTER COUNT 10/31/2022 11:59:59 PM	1,219	328	1,547

#### Live Release Rate

The "live release rate" indicates how many pets successfully left the shelter either through adoption, rescue or return to owner. The FY2022 annual rate of 86.98% is another accomplishment for the shelter and its partners. These statistics are nearly unobtainable by many government-operated shelters due to lack of resources, funding and collaborative partnerships.

#### ANNUAL LIVE RELEASE RATE COMPARISON



#### FISCAL YEAR TO DATE LIVE RELEASE RATE



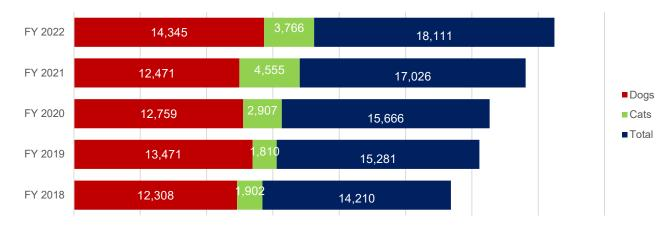
#### OCTOBER LIVE RELEASE RATE



#### **Intakes**

Animals coming into the shelter via surrenders, capture and/or adoption return. The number of cats decreased due to the end of the Return to Field Program.

#### ANNUAL INTAKES COMPARISON



#### FISCAL YEAR TO DATE INTAKES



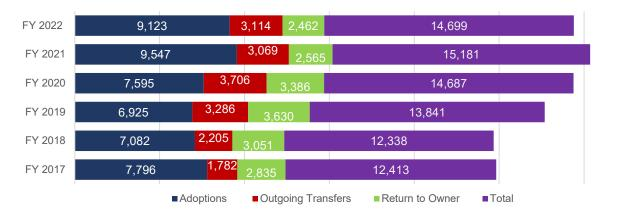
#### **OCTOBER INTAKES**



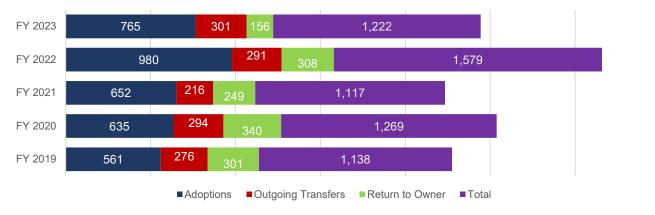
#### **Outcomes**

Animals leaving the shelter through adoptions, outgoing transfers (rescue organizations), and return to owner.

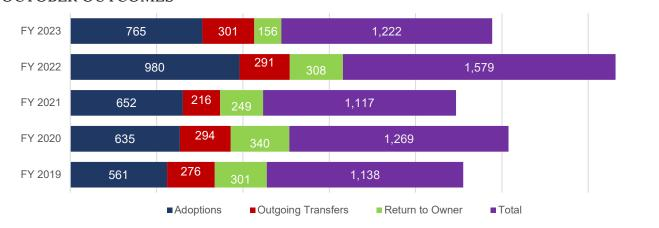
#### ANNUAL OUTCOMES COMPARISON



#### FISCAL YEAR TO DATE OUTCOMES



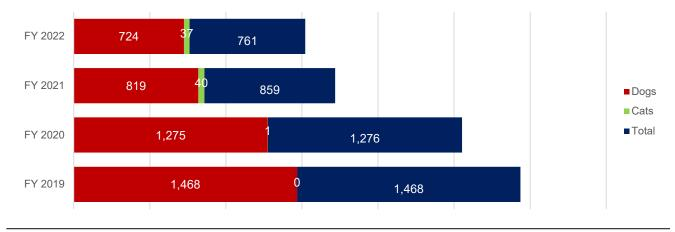
#### **OCTOBER OUTCOMES**



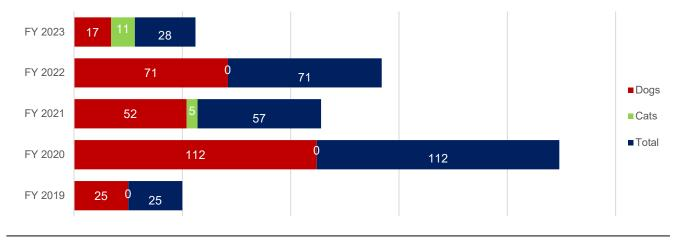
### **Transports**

Fort Worth Animal Care & Control partners with several rescue groups and animal organizations, both local and nationally, to help find homes for shelter pets. In 2019, the shelter began coordinating the transport of animals to these partner organizations.

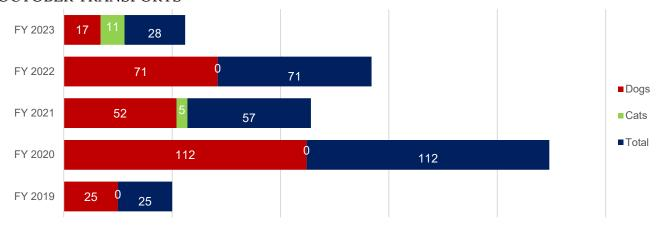
#### ANNUAL TRANSPORTS



#### FISCAL YEAR TO DATE TRANSPORTS




#### OCTOBER TRANSPORTS

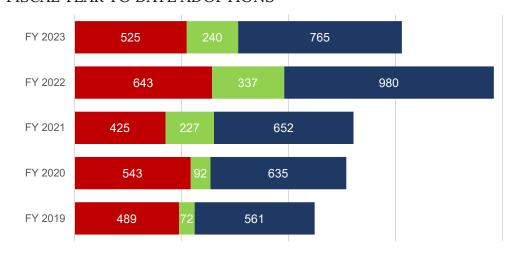


#### ANNUAL ADOPTIONS



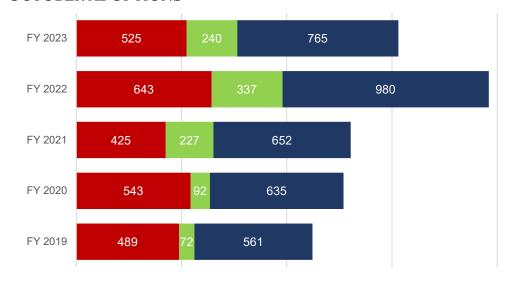


#### FISCAL YEAR TO DATE ADOPTIONS





#### **OCTOBER ADOPTIONS**



#### **Return to Owner**

A huge effort is made by animal control officers working within the neighborhoods to return stray/lost pets to their owners without impounding the pets at the shelter. Pets who wear collars with city license tags or pets who are microchipped have a higher rate of being returned to their owners.

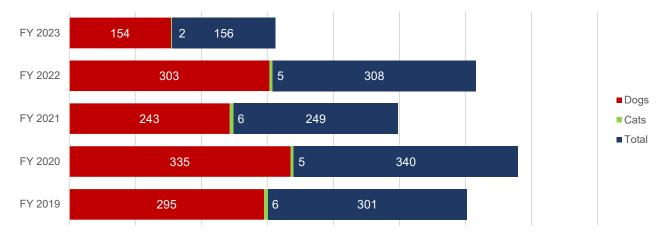
#### ANNUAL RETURNED TO OWNER



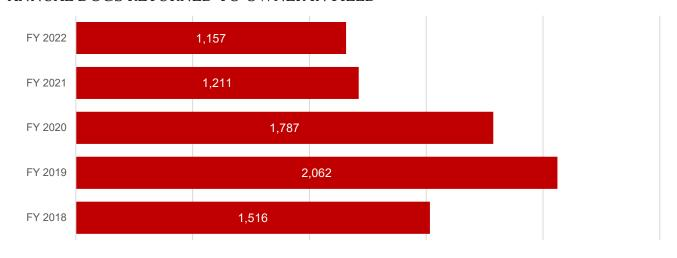
#### FISCAL YEAR TO DATE RETURNED TO OWNER



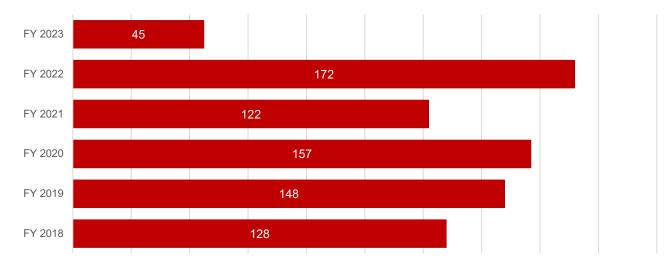
#### OCTOBER RETURNED TO OWNER



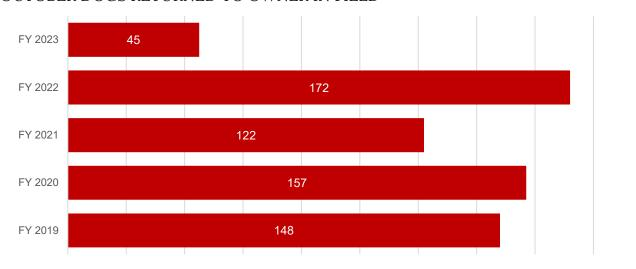
#### ANNUAL DOGS RETURNED TO OWNER IN FIELD



#### FISCAL YEAR TO DATE DOGS RETURNED TO OWNER IN FIELD

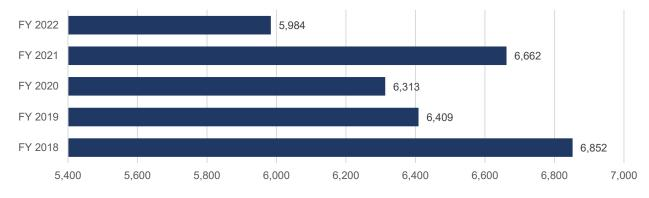


#### OCTOBER DOGS RETURNED TO OWNER IN FIELD

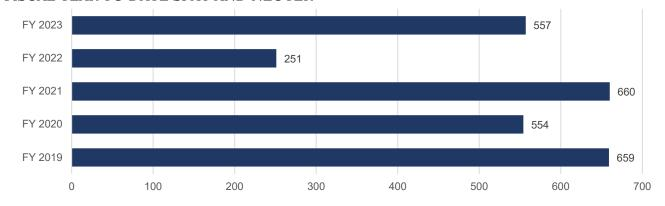


### **Annual Spay and Neuter Surgeries**

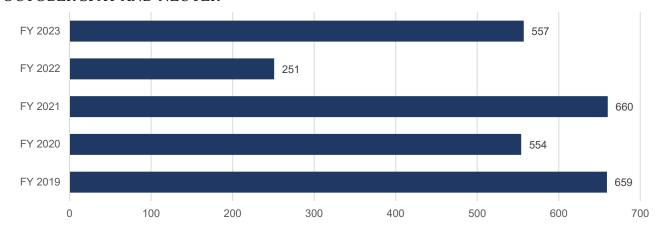
In order to reduce the stray pet population and to protect the public from safety issues that can occur because of unaltered stray animals, all pets that land in Fort Worth Animal Care & Control are spayed or neutered before they are adopted, rescued or returned to owners. This chart provides an overview of the dramatic intake of animals coming into the shelter and the mandatory spay/neuter surgeries. FY 2015 and part of FY 2016 Fort Worth conducted a pilot program of Return to Field for stray cats where the cats were trapped, spayed/neutered, and vaccinated and returned to trap location.



#### FISCAL YEAR TO DATE SPAY AND NEUTER



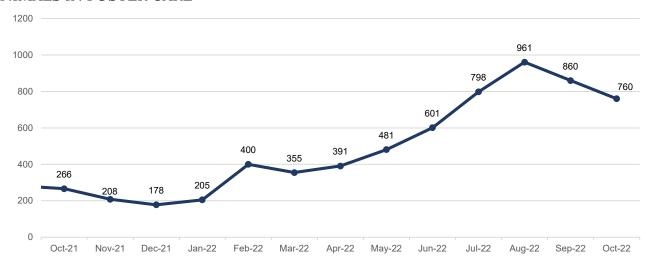
#### OCTOBER SPAY AND NEUTER



### **Foster Program**

In 2015, Fort Worth Animal Care & Control created its first foster care program in answer to the growing number of animals entering the shelter. The program has expanded to include the Out & About program where residents can stop by, select a dog and take him/her out for the day. Our Slumber Parties allow residents to enjoy one of our shelter pets by keeping the dog overnight or the weekend. The dogs come back much more relaxed and we learn more about their personality from the foster family – all this helps the pets have a better chance of being adopted.

#### ANIMALS IN FOSTER CARE



Note: Chart reflects calendar year data

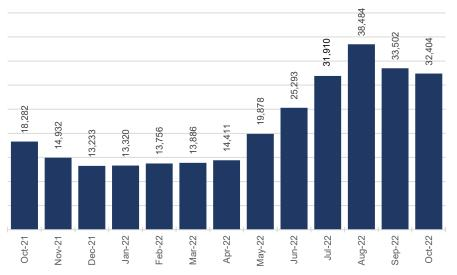




### **Volunteer Program**

A new volunteer program was established in 2014 to provide much needed assistance at the animal shelter, as well as its two PetSmart Adoption Centers. The program has steadily grown to include volunteers who regularly play with and socialize the pets, offer support to staff members, and assist with special adoption events, such as Clear the Shelters, Shelter Pets Rock and the PetSmart Charities National Adoption Weekends throughout the year.

#### **VOLUNTEER HOURS**



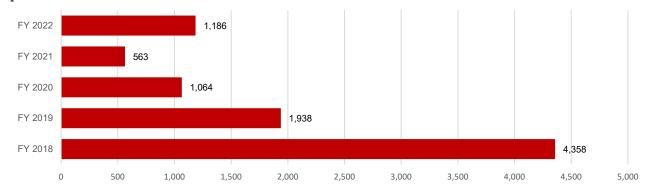


#### **Enforcement and General Citations**

Fort Worth Animal Care & Control provides enforcement of a number of state laws and city ordinances to protect the community at large.

#### ANNUAL CITATIONS ISSUED

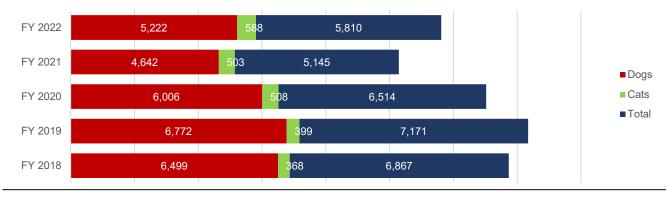
The number of citations issued depends on the number of stray animals reported in the City of Fort Worth. In 2015, FWACC implemented a new program of returning dogs to their owners in the field. This program, combined with the addition of a stray team program in 2014, resulted in a decrease in the number of citations written since its implementation.



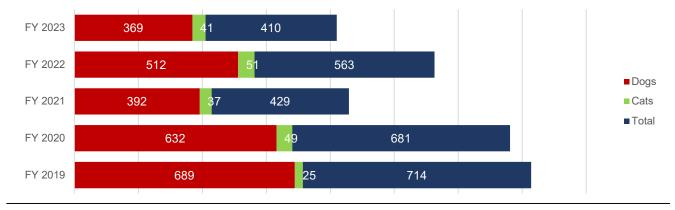
### **Stray Animal Capture**

In 2014, Fort Worth Animal Care & Control furthered its efforts with a new focus on removing stray animals from the streets in our community and implemented the stray team program. The stray teams' singular focus is to capture stray animals within the city. There are currently two teams of three officers each. Their efforts, in conjunction with other animal control officers' efforts, have also included record-setting numbers of dogs returned to their owners in the field.

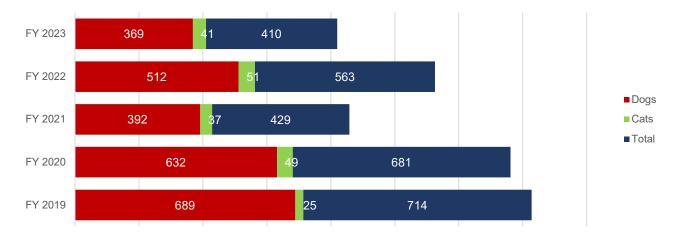
#### ANNUAL STRAY ANIMAL CAPTURE



#### FISCAL YEAR TO DATE STRAY ANIMAL CAPTURE



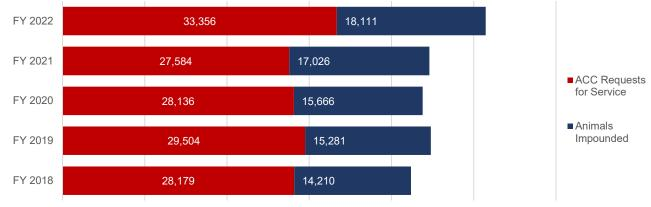
#### OCTOBER STRAY ANIMAL CAPTURE



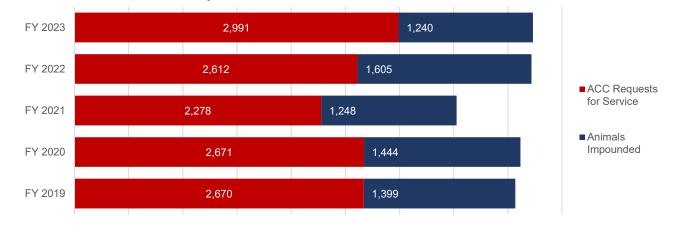
### **Requests for Service**

Requests for service typically include all animal welfare issues, such as stray or injured animals, animals in danger, or wildlife and livestock issues.

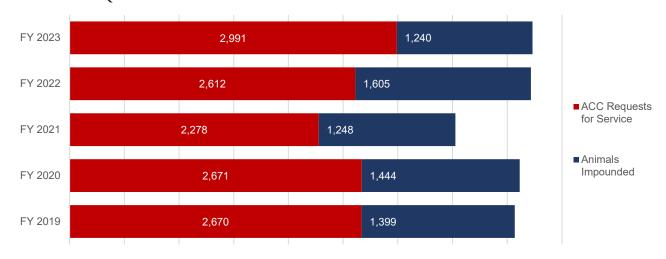
### ANNUAL REQUESTS FOR SERVICE



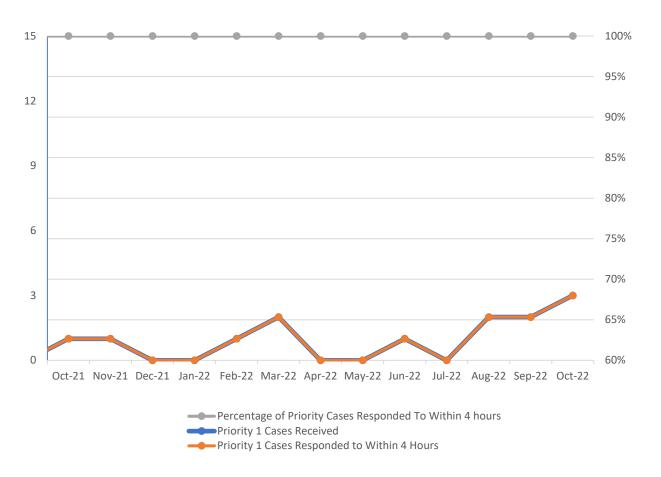
#### FISCAL YEAR TO DATE REQUESTS FOR SERVICE



### OCTOBER REQUESTS FOR SERVICE



#### PRIORITY 1 CASES RESPONDED TO WITHIN 4 HOURS



#### Resources

DATA QUALITY & CONTROL Joe Riney 817-392-7030 Joe.Riney@FortWorthTexas.gov

FOR ANIMAL QUESTIONS: 817-392-1234

ADOPT A PET

www.FortWorthTexas.gov/departments/code-compliance/animals/adoptable www.Facebook.com/fortworthacc

REPORT AN ANIMAL ISSUE CityOfFortWorth.wufoo.com/forms/animal-issue-report-form

FIND AN ADOPTION CENTER
FortWorthTexas.gov/animals
www.Facebook.com/fortworthacc

LICENSE YOUR PET FortWorthTexas.gov/animals/fees

DONATE TO FRIENDS OF HENRY AND SCOUT TO HELP SHELTER PETS FortWorthTexas.gov/animals/donate

LOST AND FOUND PETS
FortWorthTexas.gov/animals/foundpets



### City of Fort Worth

# **Code Compliance Department**

The Code Compliance Department maintains Fort Worth's status as a clean, livable city by ensuring property complies with rules set by City Council. Code Officers routinely patrol assigned neighborhoods for code violations and investigate complaints with a mission of abating issues and educating residents.

818 Missouri Ave.
Fort Worth, TX 76104
FortWorthTexas.gov/codecompliance

