


Fort Worth Science and History Museum City Briefing for the OMNI Renovation Project





OMNI IMAX Dome

- The Omni Theater first opened in 1983
- Utilized state of the art IMAX projection technology
- Over 10 million visitors in 37 years
- Pillar of Education and Entertainment in Fort Worth Community.
- Omni Theatre remains shuttered since March 2020.





OMNI Theatre Renovation

"Transform the OMNI Theatre into a 21st Century Venue"

- Replace projection based IMAX equipment with "Leading Edge" LED 8K Flat Panel digital display
- Achieve full compliance with 1990 Americans with Disabilities Act requirements
- Modernize building infrastructure including: HVAC, electrical, mechanical and new roof
- Extend outside entrance to eliminate congestion between shows
- Install new Theatre Seats that are wider and more comfortable
- Add stage area in the Theatre to enable interactive Conference and Educational events
- Preserve original IMAX Equipment/Films as a permanent exhibit in Pre-Show Foyer

First LED Digital Dome of its size in North America



- Lobby design architecturally reflects Omni Digital Dome
- Updated floorplan creates single open space that allows for flexible uses
- ADA Compliance




Walk-through: Lobby





Walk-through: Pre-show

- Pre-Show experience
- IMAX projection exhibit Museum history
- Single level (ADA)








New 300 Seat Theatre

- Stage enabling new experiences
- Wheelchair access to top row and stage (ADA)
- Improve safety on stairs (width, height, handrails)



 New, larger, more comfortable and durable seats





OMNI Digital Dome




Omni means *Everything*





Universe of Content Over 250 Individual Shows Available Today





Omni Schedule

(Assumes January 2023 Start)

	2023												2024					
Task	Jan	Feb	Mar	Apr	May	Jun	Jul	Aug	Sep	Oct	Nov	Dec	Jan	Feb	Mar	Apr	May	Jun
Construction Contract Awarded																		
Construction		_																
Demolition		\triangle			\triangle													
		2			5													
Interior					\bigtriangleup							\triangle						
Exterior					5					\bigtriangleup		12						
					5					10								
Seats/Finishes																		
																4	5	
LED Dome													1					
Procurement	\square									\triangle								
	1									10								
Installation													 					
										10						4		
Omni Opening																		X



Final Omni Capital Construction Budget

Construction (Guaranteed Maximum Price from Byrne Construction 6/28/2022)	\$9,292,286		
Construction Contingency (10%)	\$900,000		
Total Construction Expenses	\$10,192,286		
Architecture (Total: \$788,750) Paid to Date: \$554,052	\$234,698		
Technology (LED Dome & audio)	\$9,086,050		
Total Renovation Budget	\$19,513,034		
Funds available from campaign	\$4,302,476		



Pro Forma Income Statement

September 30, 2022

FORT WORTH MUSEUM SCIENCE AND HISTORY

	FY22 Actual	FY23 Budget	FY24 Forecast	FY25 Forecast	FY26 Forecast	FY27 Forecast	
Revenue							
Exhibit/Planetarium Admissions	\$ 1.46M	\$ 1.75M	\$ 2.0M	\$ 2.4M	\$ 2.7M	\$ 3.0M	
Museum School/Education Programs	487K	583K	600K	600K	600K	600K	
Membership Sales	474K	626K	626K	680K	750K	825K	
Contributions - Unrestricted/GIK	2.4M	2.1M	2.2M	2.2M	2.2M	2.2M	
Contributions - Restricted	1.0M	-	-	-	-	-	
Reimbursements - COVID/City	1.3M	-	-	-	-	-	
Other	150K	120K	125K	125K	140K	155K	
MSB - Mad Scientist Ball	240K	300K	300K	300K	300K	300K	
Omni - Ticket Sales	-	-	850K	4.6M	4.75M	5.0M	
Omni - Concessions	-	-	50K	200K	250K	300K	
Omni - Private Events	-	-	-	200K	300K	400K	
Earned Revenue	\$ 7.4M	\$ 5.5M	\$ 6.75M	\$ 11.3M	\$ 12.0M	\$ 12.8M	
Expense							
Wages/Employee Benefits	3.9M	4.45M	5.0M	5.2M	5.4M	5.6M	
Utilities and Telephone	450K	519K	525K	550K	561K	572K	
General Insurance/Bonding	158K	190K	190K	200K	210K	220K	
R&M/Supplies/Rentals	680K	627K	1.0M	1.2M	1.4M	1.6M	
Credit Card Fees	78K	77K	92K	285K	308K	335K	
Pension Payments	172K	140K	200K	210K	220K	240K	
Other	635K	750K	908K	1.02M	1.15M	1.3M	
Total Expense	\$ 6.2M	\$ 6.7M	\$ 7.9M	\$ 8.7M	\$ 9.24M	\$ 9.86M	
Net Inome/(Loss)	\$1.2M	\$ (1.2M)	\$ (1.15M)	\$ 2.6M	\$ 2.8M	\$ 2.94M	
Cumulative LOC Drawn	\$ (750K)	\$ (1.95M)	\$ (3.1M)	\$ (2.M)	\$ (1.M)	ş -	



Summary of Key Points

- Transformational step forward and upgrade in Omni technology
- Architecture and Design Complete
- FWMSH Request:
 - \$5M to Help Fund Capital Cost for the Digital Dome Procurement (~50%)
 - City Funds will be Last Money In
 - Re-Opening Renovated OMNI Theatre Delivers for Museum Long Term Financial Sustainability
- Actively working to raise remaining funding.



Omni Digital Dome Destined to become an Educational Cornerstone for the Greater Fort Worth Community